Daily Summary for Amman Stock Exchange

1- VALUE TRADED (JD)

	2018	2019	NET	CHANGE
			CHANGE	(%)
Daily	3,289,825	6,592,567	3,302,742	100.39%
Cumulative(1/9-2/9)	6,727,971	12,567,589	5,839,618	86.80%
Cumulative(2/1-2/9)	1,084,952,866	938,361,964	-146,590,902	-13.51%

2- NO. OF SHARES TRADED

	2018	2019	NET	CHANGE
			CHANGE	(%)
Daily	3,497,035	6,212,715	2,715,680	77.66%
Cumulative(1/9-2/9)	6,607,610	13,044,834	6,437,224	97.42%
Cumulative(2/1-2/9)	757,444,432	790,908,834	33,464,402	4.42%

3- NO. OF TRANSACTIONS

3- NO. OF TRANSACTIONS					
	2018	2019	NET	CHANGE	
			CHANGE	(%)	
Daily	1,895	2,815	920	48.55%	
Cumulative(1/9-2/9)	3,797	5,006	1,209	31.84%	
Cumulative(2/1-2/9)	338,727	344,941	6,214	1.83%	

4- SOME FINANCIAL RATIOS FOR THE ASE (2/9/2019)

SECTOR	P/E	P/BV	DIVIDEND YIELD (%)	TURNOVER (%)
FINANCIAL	10.923	0.977	5.889	0.087
SERVICES	16.347	1.140	5.363	0.065
INDUSTRY	19.647	1.323	4.007	0.163
OVERALL	11.737	1.076	5.680	0.092

5-STOCK PRICE INDEX WEIGHTED BY FREE FLOAT MARKET CAPITALIZATION (1999=1000)

	SUNDAY	MONDAY	% CHANGE	
	01/09/2019	02/09/2019	DAY BEFORE	YTD
GENERAL	1819.3	1817.4	-0.10%	-4.79%
FINANCIAL	2470.0	2462.1	-0.32%	-7.18%
SERVICES	1304.7	1302.0	-0.21%	1.74%
INDUSTRY	1791.6	1805.2	0.76%	-4.12%

6- STOCK PRICE INDEX WEIGHTED BY MARKET CAPITALIZATION (1991=1000)

, ,				
	SUNDAY	MONDAY	% CHANGE	
	01/09/2019	02/09/2019	DAY BEFORE	YTD
GENERAL	3522.2	3518.7	-0.10%	-7.33%
BANKS	7227.3	7205.8	-0.30%	-12.61%
INSURANCE	1335.7	1332.4	-0.25%	-3.21%
SERVICES	749.7	750.3	0.08%	-5.84%
INDUSTRY	2489.0	2496.7	0.31%	8.02%

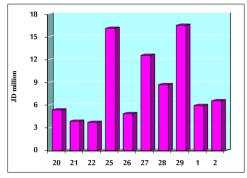
7- STOCK PRICE MARKET INDEX WEIGHTED BY FREE FLOAT MARKET CAP. (2012=1000)

	SUNDAY	MONDAY	% CHANGE	
	01/09/2019	02/09/2019	DAY BEFORE	YTD
FIRST MARKET	958.1	956.4	-0.18%	-5.43%
SECOND MARKET	840.3	843.5	0.38%	1.43%

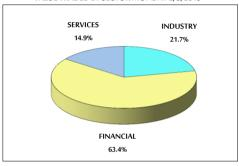
8- MARKET CAPITALIZATION (JD)

	•			
ASE MARKET CAPITALIZATION	14,979,729,264	14,963,616,320	-0.11%	-7.19%

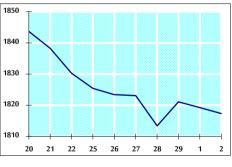
VALUE TRADED FROM 20/8 TO 2/9/2019



VALUE TRADED BY SECTOR MONDAY 2/9/2019



GENERAL FREE FLOAT PRICE INDEX FROM 20/8 TO 2/9/2019



GENERAL PRICE INDEX FROM 20/8 TO 2/9/2019

